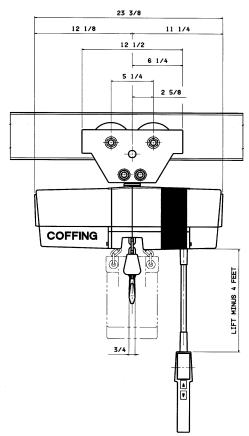
sales@americancrane.com

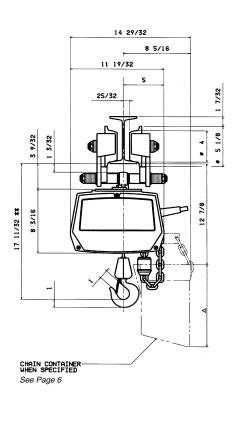
www.americancrane.com

ELECTRIC CHAIN HOISTS

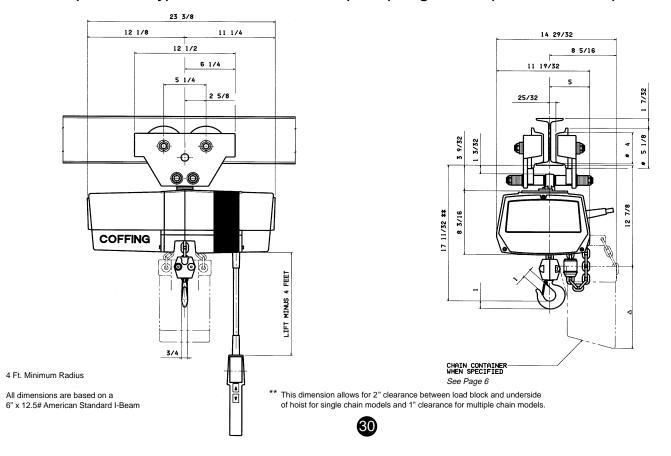
Country Club Road P.O. Box 779 Wadesboro, NC 28170 **Phone** (800) 477-5003 **FAX** (800) 374-6853

EC-1 (Plain Trolley) ECT-0516 to ECT-1032 (1/4 to 1/2 Ton) Single Chain (Parallel Mounted)





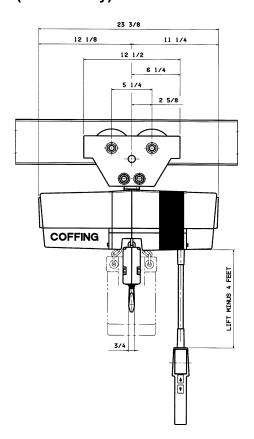
EC-1 (Plain Trolley) ECT-2012 and ECT-2016 (1 Ton) Single Chain (Parallel Mounted)

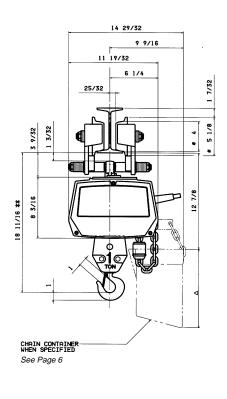


Country Club Road P.O. Box 779 Wadesboro, NC 28170 **Phone** (800) 477-5003 **FAX** (800) 374-6853

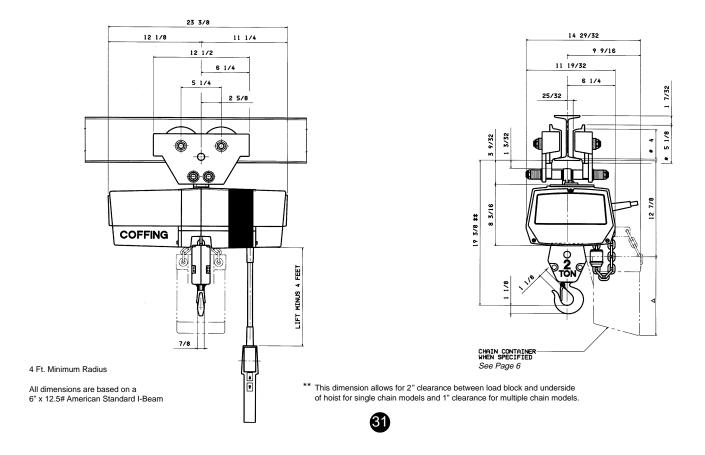
COFFING°

EC-1 (Plain Trolley) ECT-2004 and ECT-2008 (1 Ton) Double Chain (Parallel Mount)



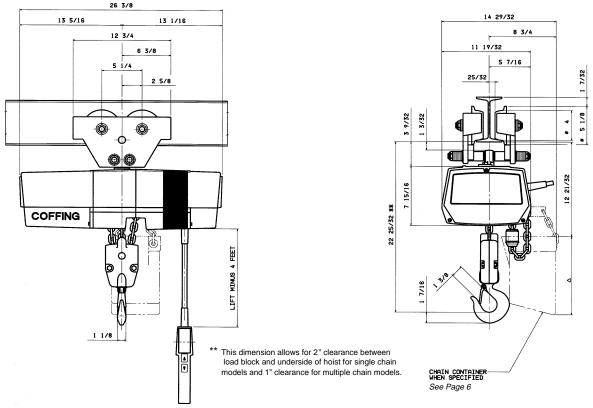


EC-1 (Plain Trolley) ECT-4006 and ECT-4008 (2 Ton) Double Chain (Parallel Mount)

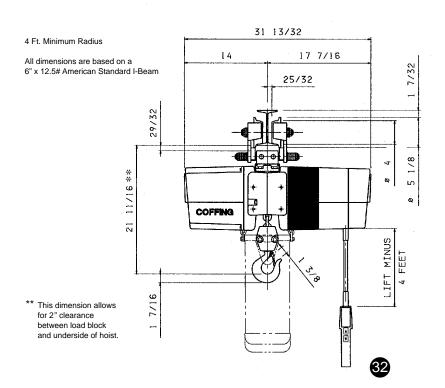


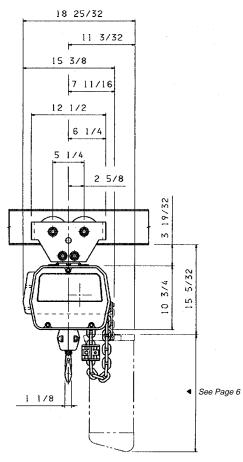
COFFING® HOISTS Country Club Road P.O. Box 779 Wadesboro, NC 28170 **Phone** (800) 477-5003 **FAX** (800) 374-6853

EC-1 (Plain Trolley) ECT-6005 (3 Ton) Triple Chain (Parallel Mount)



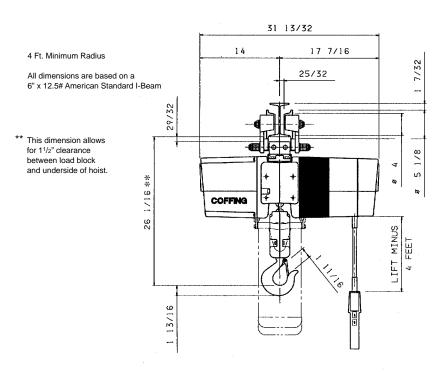
EC-3 (Plain Trolley) ECT-2032 (1 Ton), ECT-4016, ECT-4024 (2 Ton) (Cross Mounted)



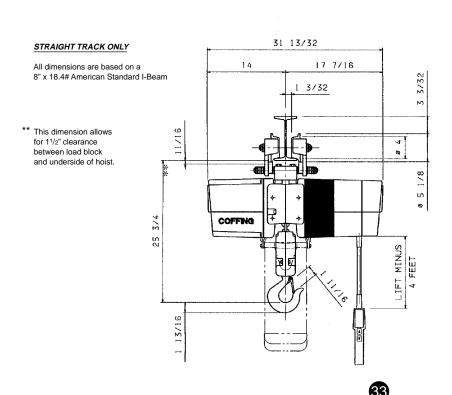


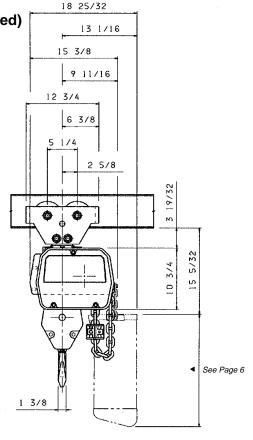
Country Club Road P.O. Box 779 Wadesboro, NC 28170 **Phone** (800) 477-5003 **FAX** (800) 374-6853

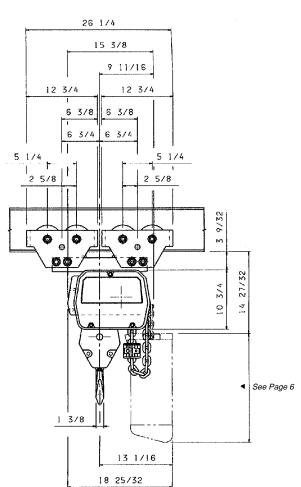
EC-3 (Plain Trolley) ECT-6010, ECT-6016 (3 Ton) (Cross Mounted) Double Chain



EC-3 (Plain Trolley) ECT-8008, ECT-8012 (4 Ton) (Cross Mounted) Double Chain







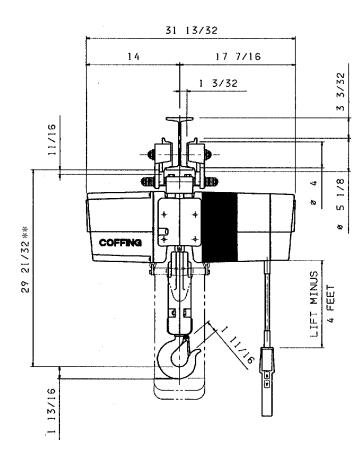
Country Club Road P.O. Box 779 Wadesboro, NC 28170 **Phone** (800) 477-5003 **FAX** (800) 374-6853

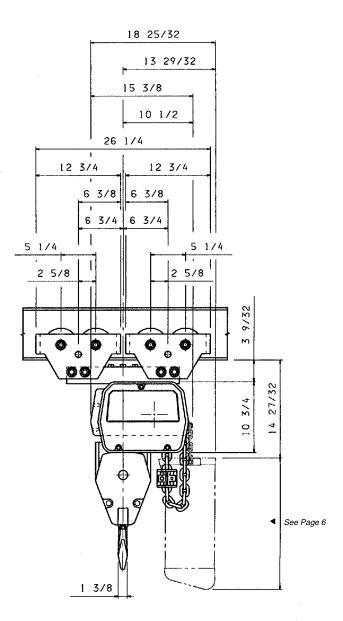
EC-3 (Plain Trolley) ECT-10005, ECT-10008 (5 Ton) (Cross Mounted) Triple Chain

STRAIGHT TRACK ONLY

All dimensions are based on a 8" x 18.4# American Standard I-Beam

** This dimension allows for 1" clearance between load block and underside of hoist.





For more information contact: American Crane & Equipment Corp. Authorized Distributor Tel: 877-503-2972 Fax: 484-945-0430 sales@americancrane.com www.americancrane.com